SUSTAINABLE PLACES

October 28, 2020 - Digital Event







Smart Energy Services to Improve the Energy Efficiency of the European Building Stock

Devising classes of energy efficiency measure for evaluating pay-4-performance rate that energy provider will be willing to offer in pay-4-performance scheme

Omniaé / Arturo Lapietra

AGENDA

- What is SENSEI?
- The Energy Efficiency opportunity
- Pay-for-performance (P4P) business model
- Purposes of the study & approach
- Energy Efficiency Measures (EEMs)
- Categorization of the Measures
- Classes of the EEMs
- * Table X results
- The P4P rate concept
- P4P rates for complying with EEOs
- The TSO perspective
- SENSEI Stakeholder Community Why Join?
- Stakeholder community How to Join





What is SENSEI?

Problem Rebates and incentives for Energy Efficiency Programs are paid up front

→ EE Programs need to rely on deemed energy savings

Solution Enable Energy Efficiency as a ressource

Attract private financing by turning an EE Programs value into investable asset

Pay-for-Performance (P4P) schemes as a business model SENSEI will develop P4P schemes which are applicable in an EU context.

SENSEI Consortium consists of 13 parties and is funded by the EU Horizon2020 programme.





The Energy Efficiency opportunity

- Energy efficiency decreases the total amount of primary energy used, which, in turn, reduces CO₂ emissions.
- Reduction of energy consumption favours the transition to clean energy, because it reduces the need for investments and finding sites for the deployment of RES technology.
- Energy efficiency can reduce EU energy import dependency, create growth and employment, reduce fuel poverty, and result in more comfortable and healthier buildings.

Despite its potential, the current building renovation rate in EU is very low.

In this challenging context, the SENSEI project proposes a Pay-for-Performance (P4P) business model in the EU.





Pay-for-performance (P4P) business model

- Crucial aspects of Pay-for-performance (P4P)
 - Payments channelling & Performance assessment
 - Who pays? → P4P rates concept.
 - Who receives?
 - How much?
 - For what?
 - When?





Purposes of the study & approach

- Devising classes of EEMs according to the value of their energy savings for energy providers
- Estimating the P4P rates that energy providers would be willing to offer.

The proposed approach is not focused on quantifying the P4P rates, but on identifying which variables and parameters can affect these rates.





Energy Efficiency Measures (EEMs)

- (a) measures that decrease energy consumption
- (b) the deployment of solutions for on-site generation of RES-E and/or of renewables-based or renewables-compatible (like heat pumps) solutions for heating and cooling.

- Measures that reduce the use of electricity without affecting its temporal profile.
- Measures for improved control of electricity consumption.
- Measures that affect both the electricity used and the hours required to perform a task.
- Measures that increase electricity consumption due to fuel substitution.
- Measures that install technology for the generation of electricity onsite.





Categorization of the Measures (1)

	Measure	Category
1	Photovoltaics	
2	Wind	DISTRIBUTED
3	Solar collectors	GENERATION
4	Cogeneration	
5	trigeneration	
6	Electric storage	
7	Hydraulic storage	
8	CAES	STORAGE
9	Hydrogen	STURAGE
10	Thermal storage	
11	Refrigerator storage	
12	Heat pump	CONVERSION
13	Electric vehicles	OF THE ENERGY
14	Thermal coat	DI III DINIC
15	Fixtures	BUILDING INTERVENTION
16	Solar screens	INTERVENTION





Categorization of the Measures (2)

	MEASURE	CATEGORY
17	District heating	HEATING
18	Heat recovery	VENTILATION
19	Heat pump replacement	AIR
20	Low temperature distribution	CONDITIONING AND DOMESTIC
21	Replacement of indoor units	HOT WATER SYSTEMS
22	LED	FLECTRICAL
23	Efficient electric motors	ELECTRICAL SYSTEMS
24	Capacitor bank	3131 EIVI3
25	Optimizers	
26	Heating	
27	Domestic hot water	BUILDING
28	Cooling	AUTOMATION
29	Ventilation and Conditioning	& CONTROL
30	Lighting	SYSTEMS
31	Solar screens	
32	TBM systems	





Classes of the EEMs

- Table A: Qualitative analysis of the effects on the grid;
- Table B: Technical-qualitative analysis with details of the user-side benefits;
- Table C: quantitative table.
- **Table X** (A & B & C)

Class	Class
(Value)	(Alphabetical)
10	Α
9	В
8	С
7	D
6	E
5	F
4	G
3	н
2	I
1	J

Classes X in commercial sector
6 6 6 6 6 6 5 5 5 5 5 5 5 5 5 5 5 5 5 5
High direct of the state of the
Hydronic appliances and coat thest of special efficient the complete state of the control of the

Sectors:

- Industrial
- Commercial
- Residential



The P4P rate concept

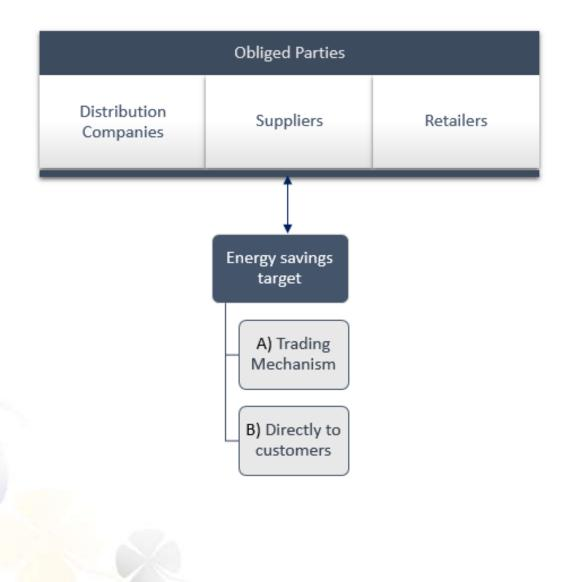
A P4P rate can be seen as funds transferred per energy saved.

A P4P rate could be interpreted as a numerical value (€/kWh) that energy providers are willing to pay for each kWh saved or moved to another time of the day. These rates could vary according to the variations the electricity demand curve





P4P rates for complying with EEOs







P4P rates for complying with EEOs

CATEGORY	INTERVENTION	ID	Table C Class
	photovoltaics	1a	С
		1b	С
		1c	С
	Wind	2b	В
	Solar collectors	3a	D
DISTRIBUTED GENERATION		Зс	С
GENERATION	Cogeneration	4a	F
		4b	В
		4c	В
	trigeneration	5b	С
	uigeneration	5c	С
		6a	I
	Batteries	6b	1
		6c	1
	Hydroelectric	7b	В
	CAES	8b	В
STORAGE	Hydrogen	9b	E
SYSTEMS		9c	E
	Thermal storage	10a	С
		10b	В
		10c	В
	Refrigerator storage	11b	С
		11c	С
connector:	Heat pump	12a	В
OF THE		12b	В
OF THE		12c	В

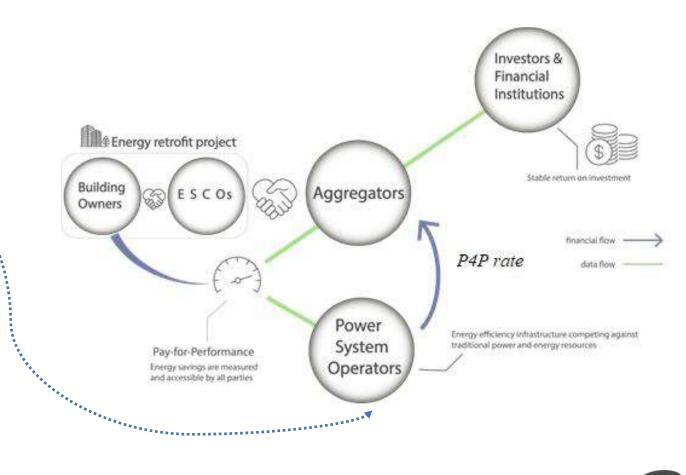
Classes of EEMs	P4P rates
A - B	High
C - D	Medium
E - F	Low
G - H	Very Low
I - J	N.A.





The TSO perspective

CATEGORY	INTERVENTION	ID	Class X
	Batteries	6a	н
		6b	G
		6c	G
	Hydroelectric	7b	C
	CAES	8b	C
STORAGE	Hydrogen	9b	F
SYSTEMS		9c	F
	Thermal storage	10a	E
		10b	D
		10c	D
	Refrigerator storage	11b	E
		11c	E
CONVERSION	Heat pump	12a	В
OF THE		12b	В
ENERGY		12c	В
CARRIER	Electric vehicles	13b	F
	Thermal coat	14a	С
		14b	В
		14c	В
BUILDING	Fixtures	15a	G
BUILDING		15b	н
CHAFFOLE		15c	G
	Solar screens	16a	D
		16b	D
		16c	С







Stakeholder Community – Why Join?

Influence

- Influence the development by participating in surveys, webinars, workshops

Knowledge

- Acces to interactive e-learning system, translating into early mover advantage
- Receive biannual newsletter, community news and publications

Visibility

- Have your company logo flagged alongside SENSEI activities all over Europe (optional)
- Showcase your expertise, experience and discuss SENSEI's latest progress during our events



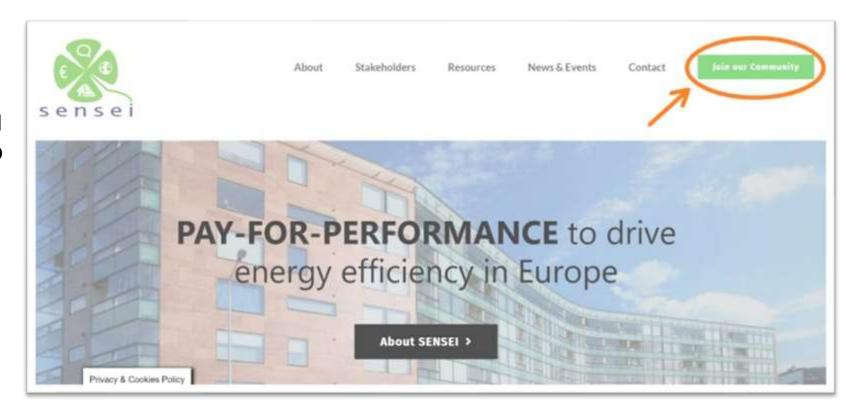
Activities

- Provide feedback and challenge our findings according to your availability and interest
- Attend our workshops, webinars and other activities with your peers



Stakeholder community – How to Join

To join the SENSEI
Stakeholder community,
go to out website at
www.senseih2020.eu and
click the button in the top
right corner











Thank you

Arturo Lapietra

alapietra@omniaenergia.it

Omniaè - Cosenza (Italy)



Sign up to receive our Newsletter at www.senseih2020.eu



Sign up to join our Stakeholder Community: https://senseih2020.eu/stakeholders/